Measurement of the $|V_{cb}|$ element of the CKM matrix in $t\bar{t}$ decays with the ATLAS detector 10P-HEPP April 2024





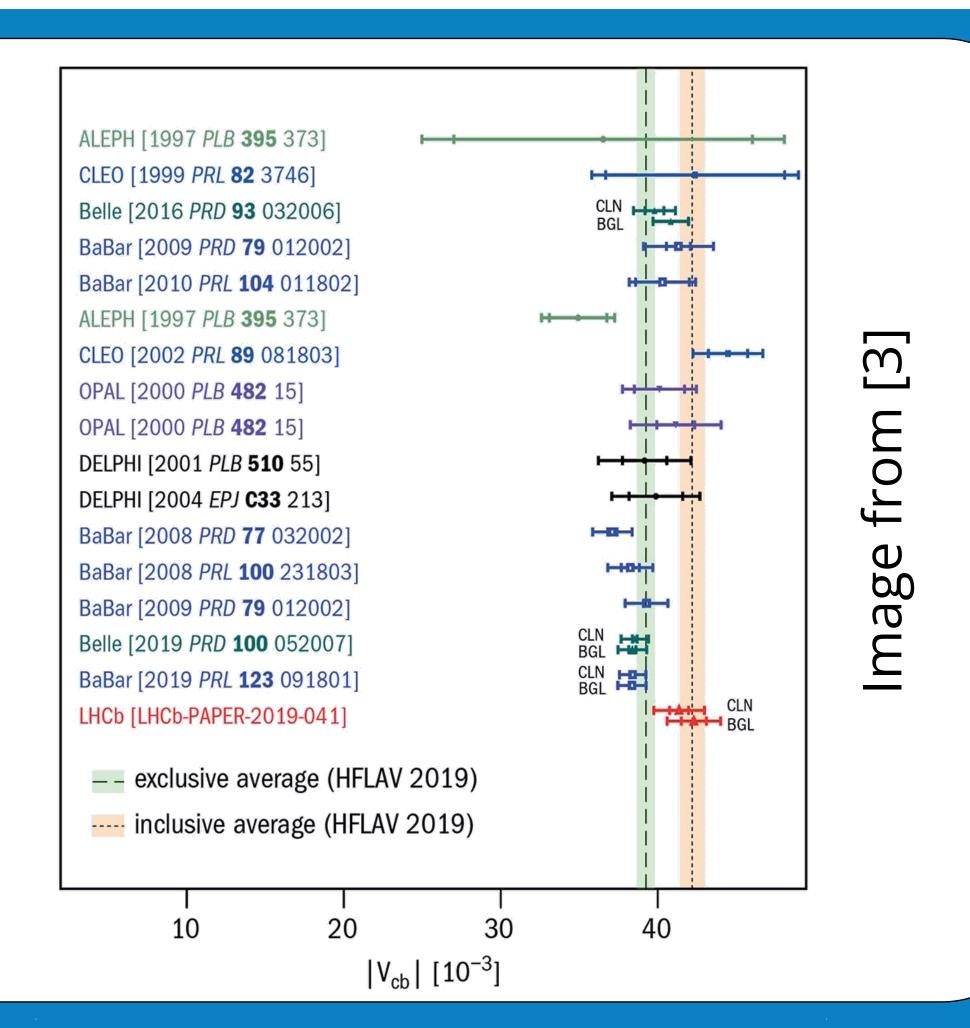
Mo Ghani, Supervised by Paul Harrison Mo.Ghani@warwick.ac.uk University of Warwick Department of Physics

[1] Ceccucci, A., Ligeti, Z., Sakai, Y., 2020. The CKM quark-mixing matrix.

- [2] Harrison, P.F. and Vladimirov, V.E., 2019. A method to determine $|V_{cb}|$ at the weak scale in
- top decays at the LHC. Journal of High Energy Physics. [3] De Cian, M. 2021. $|V_{ch}|$ and $|V_{uh}|$ measurements at LHCb and Belle (II)

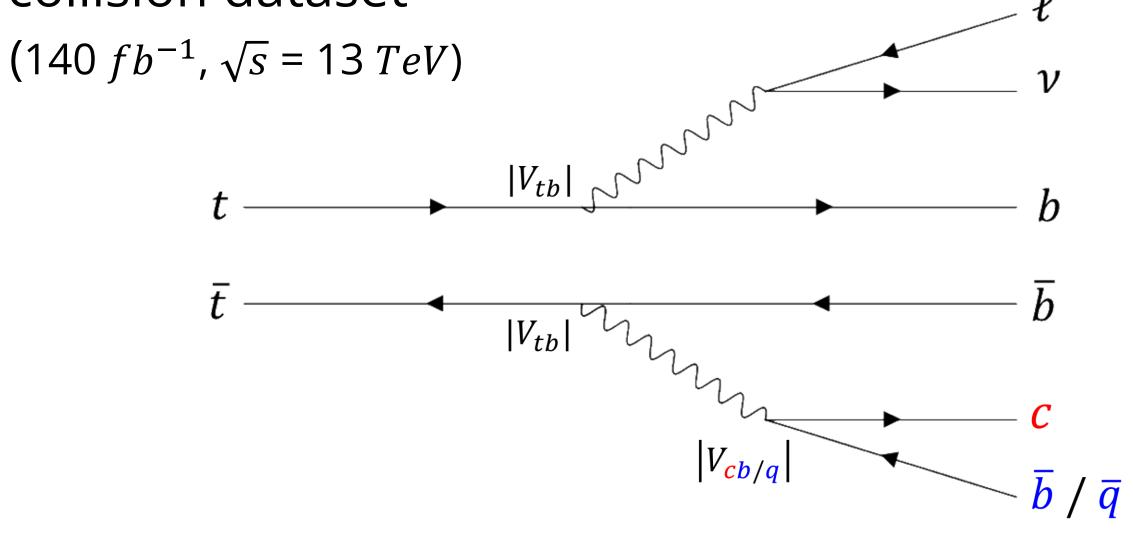
1. Motivation

- $|V_{cb}|$ element of the CKM matrix has only been measured using either inclusive or exclusive B-meson decays.
 - Energy scale much below that of the weak scale.
 - Tension of 2.4σ [1].
- This analysis attempts to make the first measurement of $|V_{cb}|$ at the weak scale by studying the semileptonic decays of $t\bar{t}$ pairs.
 - Mediated by on-mass shell W-bosons at the weak energy scale [2].
 - Can extract a value of $|V_{cb}|$ not heavily impacted by theoretical calculation uncertainties.
 - An important test of the weak top decay model, and could be sensitive to deviations from it.



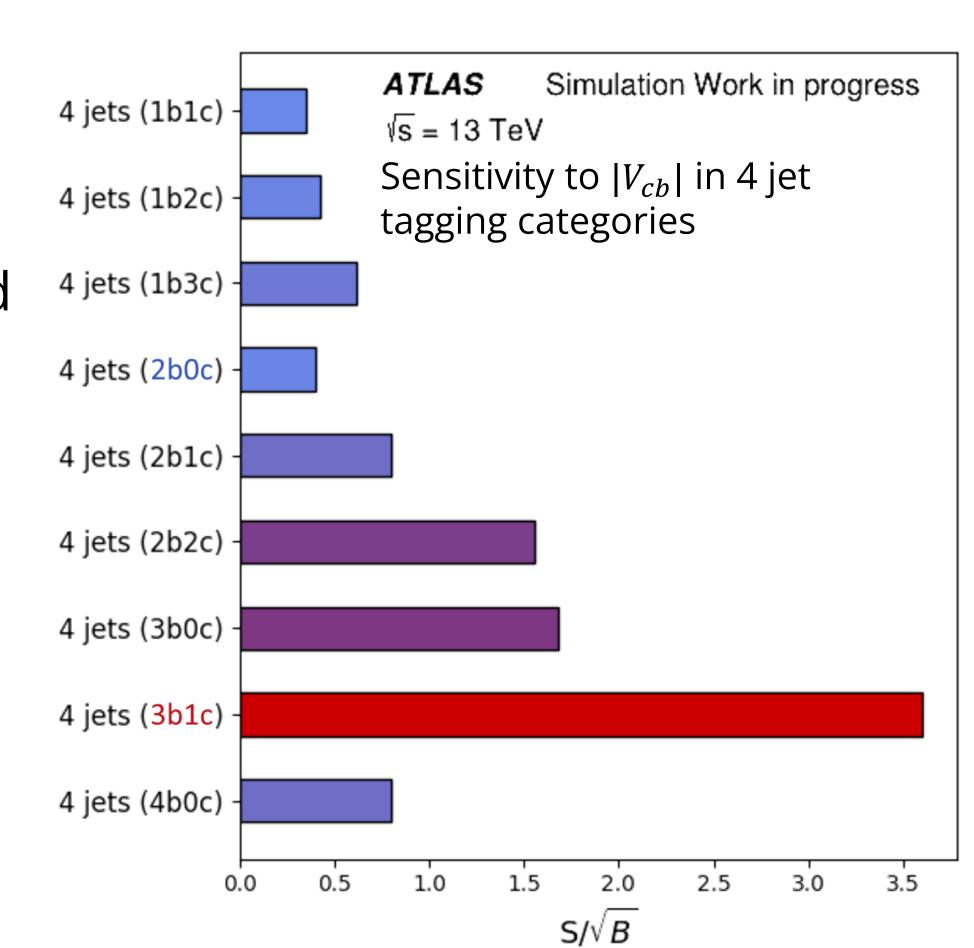
2. Method

• Search for $t\bar{t}$ decays in the full ATLAS Run 2 pp collision dataset



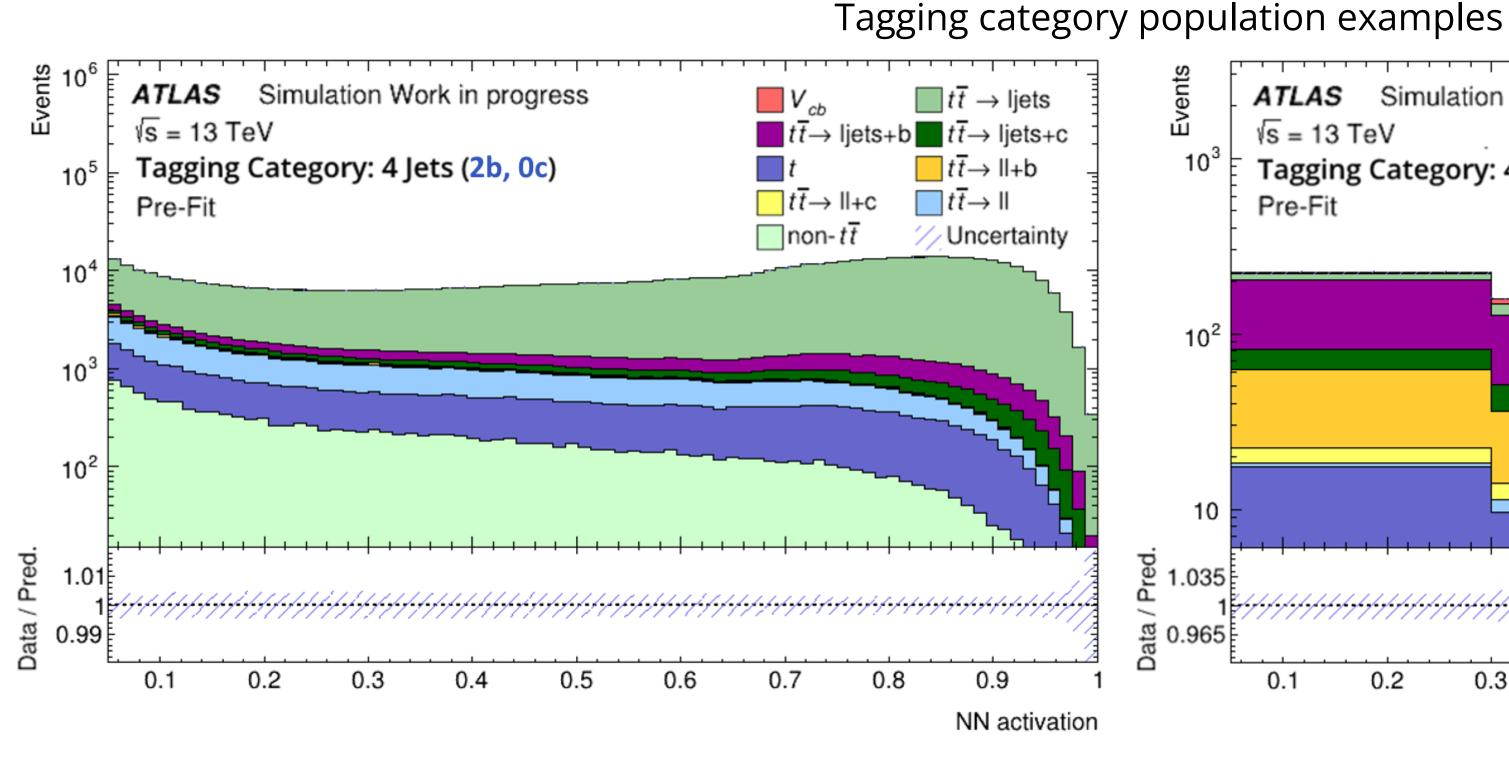
$$|V_{cb}|^2 = rac{\mathsf{BF}(tar{t} o \ell
u \, bar{b} \, car{b})}{\mathsf{BF}(tar{t} o \ell
u \, bar{b} \, car{q})}$$

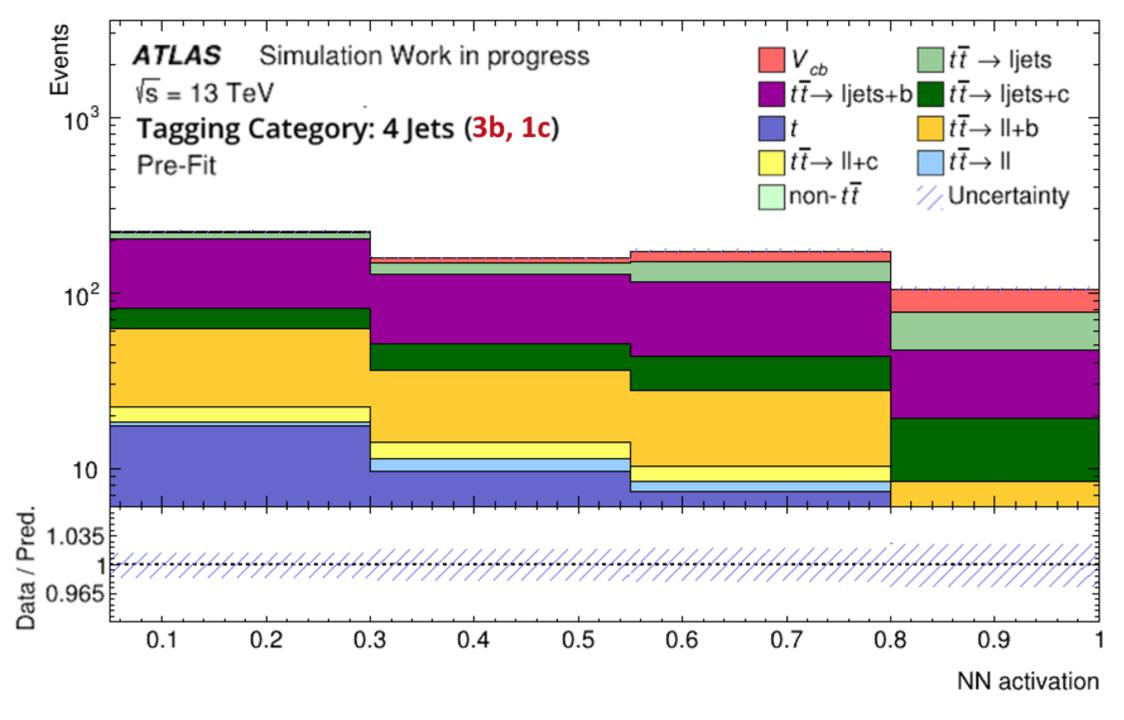
- Signal defined as semileptonic $t\bar{t}$ decays with $|V_{cb}|=1$, and background as non- $t\bar{t}$ and $t\bar{t}$ $|V_{cb}|=0$
- Categorise accepted events based on their number of jets, number of b-tags, and number of ctags
- Use a neural network classifier to discriminate signal from background



3. Fit

- Neural network activation used as a fit variable in all tagging categories
- Use a binned profile likelihood fit to measure the normalisation of the $|V_{cb}| = 1$ sample
- Measured normalisation directly extracts $|V_{cb}|^2$





4. Sensitivity

Pre-fit $|V_{cb}| = 0.0418$

Sample Normalisation	Stat.(%)	Syst.(%)	Tot.(%)
$tar{t} ightarrow ljets \; (V_{cb} ^2 = 1)$	28	16	32
$tar{t} ightarrow ljets$	0.2	3	3
t ar t o II	2	5	6
$tar{t} ightarrow ljets + b$	2	4	5
$tar{t} ightarrow ljets + c$	7	8	10

$$rac{\delta |V_{cb}|}{|V_{cb}|} =$$
 14 (Stat.) \oplus 8 (Syst.) %

5. Outlook

- Aim to begin committee review before summer
- Strong prospects for future measurements of $|V_{cb}|$ at ATLAS
 - Improved flavour tagging
 - Run 3 and HL-LHC datasets
- Framework of this $|V_{cb}|$ analysis could lead to new flavour physics studies at ATLAS
 - CP-violation in $|V_{th}|$
 - CKM matrix unitarity tests